







# BIKE REPAIR STATIONS

Securabike has developed a range of bicycle repair and pump stations that are suitable for end-of-journey facilities, bicycle paths or any location where cyclists gather.

They are designed to allow cyclists to position their bicycle conveniently above ground to carry out routine maintenance and repairs.

All Securabike repair stations can be fitted with the optional tool package, tool baskets and Bicycle Repair Station signage.

## **Advantages**

- Safely secures bicycle during repair
- Encourages regular bicycle maintenance
- Stores bicycle tools, spares and repair kits
- Frees-up work bench space

## **Applications**

- End-of-journey facilities
- Bicycle retailers
- Home workshops
- · Universities and colleges
- · Bicycle paths and tracks









These products do not fall under the scope of AS2890.3.

46 securabike.com.au Edition 9 - 2019

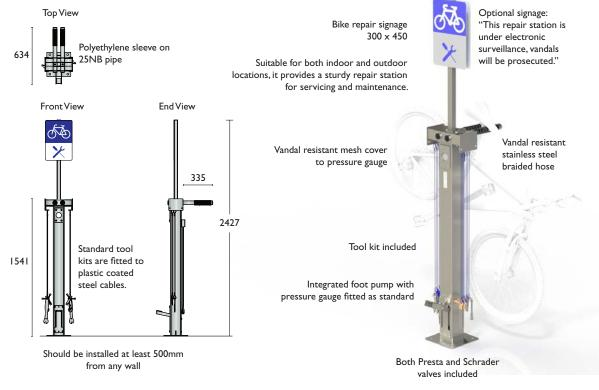
# **Repair Stations**

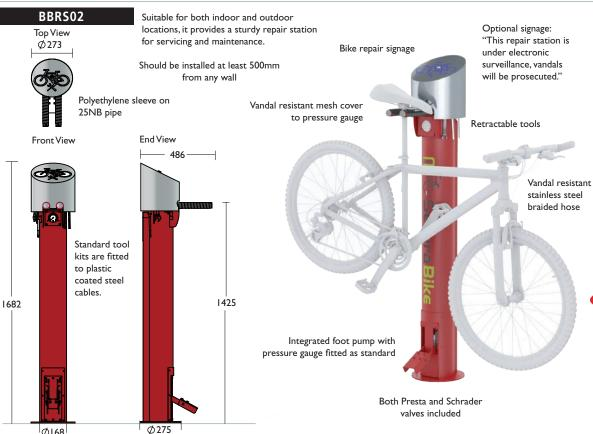
# Product Range

**(**) 1300 780 450

Introduction

PLEASE NOTE: This product comes in galvanised finish as standard. However, it can BBRS01 be powder coated in a range of colours at an additional cost to suit requirements.





Bicycle Facts Design Guide **Product Selection** 7 Consulting 12 Installation 13 Security Classes 14 PRODUCT RANGE Rails 15 Racks 23 Repair Stations 46 End-of-Journey 50 Cages 64 Lockers 68 Shelters Scooters Racks Other Products 80 AS2890.3 Overview 82 Packaging 85 Index 86

**LATEST** 

# Product Range

## **(**2) 1300 780 450

#### PLEASE NOTE:

This product comes in galvanised finish as standard. However, it can be powder coated in a range of colours at an additional cost to suit requirements.

## **LATEST MODEL Wall Mounted**

## **Repair Stations**

# BBRS04 Wall mounted unit with standard bicycle Wall Mounted repair station tools. Top View NAAA **End View** Front View 150 53 200

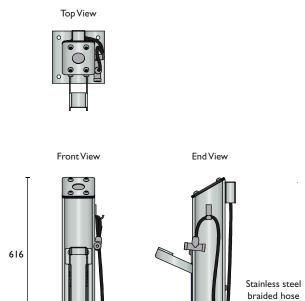


#### PLEASE NOTE:

This product comes in galvanised finish as standard. However, it can be powder coated in a range of colours at an additional cost to suit requirements.

## BPS01 **Pumping Station**

When installing bike repair and pump stations care should be taken to minimise potential vandalisation and tampering with the equipment. Units should be installed in well lit and popular locations, use of electronic surveillance such as CCTV is strongly recommended.





48 🙇 securabike.com.au Edition 9 - 2019

# **Repair Stations**

## BRST01

#### **Tool Kit**

These are the tools normally provided and fitted to bike repair stations BBRS01 and BBRS02, they are also available as replacement tool kits.



Notes: Each tool is secured using a blue plastic-coated steel cable and crimped with an aluminium ferrule. Spare tool kits are supplied with the tool pre-attached to the security cable and crimped at both ends. Tools can be purchased separately or as a set (BRST01). Spare tools are available in full sets to replace vandalised or stolen tools.

Optional high security and vandal resistant tool sets available using 5mm galvanised chain.

#### BRPA02

#### **Foot Pump Assembly**



Industrial grade foot pump supported by a frame. It is located within the main structure to protect it from vandalism.

#### BRPG03

#### Pressure Gauge Assembly



Oil filled pressure gauge with steel plate frame and impact-resistent polycarbonate screen.

#### **BRHP**

## Hose Pump Assembly



Stainless steel braided hose, fitted with Presta and Schrader valves

## BRVA



